# Industrial Gate Lock

# A solution for every situation

Palisade gate locks

### **Features**

- O ISO 9227 KTL / spraying plastics lockbox withstands 1000 hours of salt spray test.
- O Left or right changing of the self-latching bolt throw of the deadbolt > 22 mm in 1 turn of The keyoperated self-latching bolt.
- Fixing with two M8 hexagon socket head screws.
- Ocenter distance bolt: without removing the lock box, the 20mm bolt can be adjusted continuously to fit the  $40\sim60$ mm square pipe.



Our Palisade gate lock is available in various specifications and is particularly wellsuited to the road and rail, utilities, education, retail, industrial, airports and ports and data centre sectors.







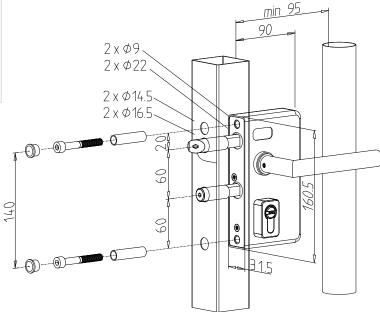
# BEIJING HSK TECHNOLOGY CO.,LTD www.hsklock.com Email:info@houselock.com.cn TEL: 0086-10-85386092

### **Industrial Gate Lock**

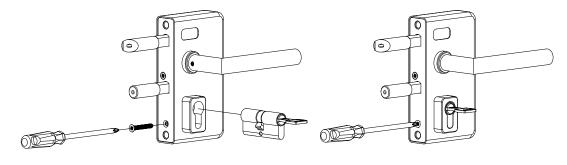


- HTYS-S Single cylinder lock
- Aluminium powdercoated housing and stainless steel mechanism

O This industrial lock is made with a aluminum housing and stainless steel mechanism. We believe this lock should be a standard for all your industrial gates. The 20mm continuous adjustability of the bolts allows a perfect alignment of your locking mechanism. A solid stainless steel deadbolt with a 22mm throw guarantees a secure locking. Standard supplied with aluminium handles and key barrel.



### • Single cylinder installation

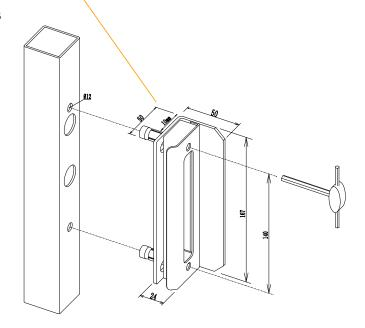


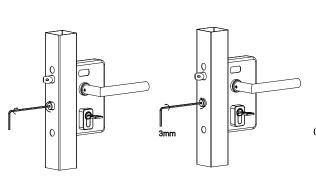


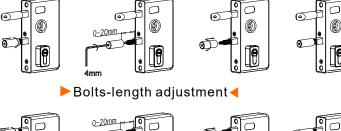
### • Keep - Standard for square profiles

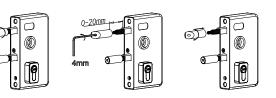
O Stainless steel keep, quick-Fix ensures fast and strong mounting. For gate thickness 40-60 mm.















BEIJING HSK TECHNOLOGY CO.,LTD www.hsklock.com Email:info@houselock.com.cn TEL: 0086-10-85386092

Email: info@houselock.com.cn



# **Industrial Double Keyed Lock**

# **Industrial Double Keyed Lock**

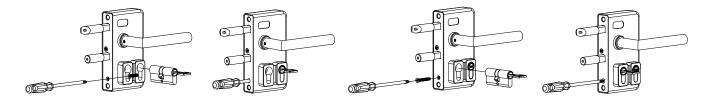
O Industrial locks are designed for swing gate they are made with aluminium housing and stainless steel mechanism with 2 cylinders. You only need to use 1 of the cylinders in order to open or to close the lock. This lock is ideal to provide entry to third parties like the firemen or waste collectors. The double locking of the solid stainless steel night bolt also ensures a secure closure and with the Keeper



2x \phi 9 2x \phi 22 2x \phi 14.5 2x \phi 16.5

- HTYS-D Double cylinder lock
- You only need to use 1 of the cylinders in order to open or close the lock.

O Double cylinder installation



- ►Our Palisade gate lock is available in various.
- Specifications and is particularly well-suited to the road and rail, utilities, education, retail, industrial, airports and ports and data centre sectors.

